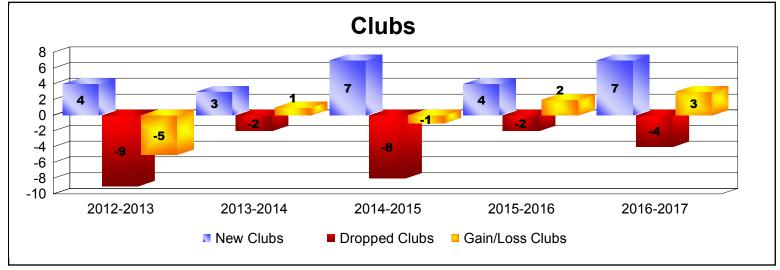
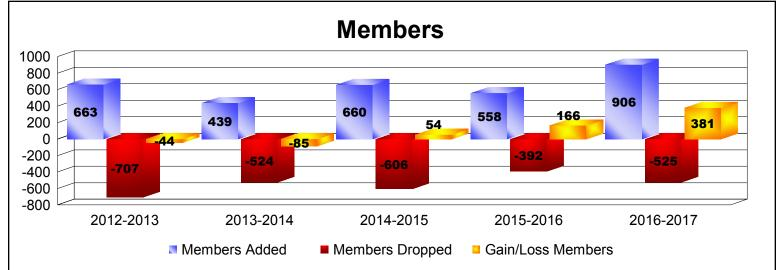
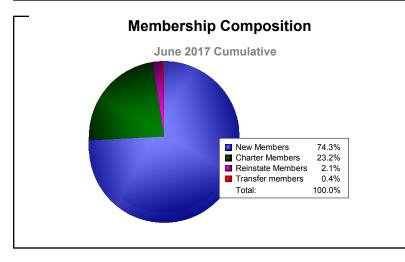
District 322 D

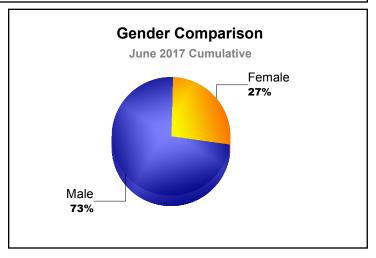
As of June 2017 Cumulative

Year	New Clubs	Dropped Clubs	Gain/ Loss Clubs	New Members	Charter Members	Reinstate Members	Transfer Members	Total Member Added	Total Members Dropped	Gain/ Loss Members
2012-2013	4	-9	-5	413	134	114	2	663	-707	-44
2013-2014	3	-2	1	348	79	11	1	439	-524	-85
2014-2015	7	-8	-1	385	237	36	2	660	-606	54
2015-2016	4	-2	2	341	208	8	1	558	-392	166
2016-2017	7	-4	3	673	210	19	4	906	-525	381
Average	5	-5	0	432	174	38	2	645	-551	94









MBR0065 Page 1 of 1 7/21/2017 12:50:20PM